Cross layer (XLP) Scheme for Comprehensive Analysis of Reducing Delays in Wireless Sensor Networks

Bharat R. Pawar and Jintendra Kumar Singh

Abstract--- As technology advances in society the need for networks has become essential. In network study we found many advantage as well as disadvantage related to wired and wireless scenario. So, while considering design issue of network QoS i.e. Quality of Service is the main consideration of network. In wireless networks QoS deals with the many system sensitive parameters they are average delay, End to end delay, Throughput, Packet loss, energy consumption, latency, etc. Due to nondeterministic behaviour of the wireless channel and queuing mechanisms of nodes also the probabilistic that means where there is multiple possibility of outcomes each with different certainty analysis of QoS is essential. so compared with other delay parameter such as mean delay, delay variance, and worst-case delay etc .end to end delay parameter is having great influence on WSN to meet a strict deadline. In this paper, a cross-layer protocol (XLP) introduced, which gives us congestion control means overcrowded signals and medium access control MAC in a cross-layer fashion, ultimately for performance evaluations. Usually timely delivery of a certain number of packets is required to improve delay detection capability. The previous delay analysis papers fail to give the single hop delay distribution, also the congestion traffic is not considered so this paper gives you brief idea about, a comprehensive crosslayer(XLP) analysis framework is develop. This framework is generic and can be parameterized for a wide variety of MAC protocols and routing protocols. Our work gives the exact solution for the average delay and End to End delay

characteristics and models each node as a discrete time instant. Throughput and the packet loss in WSNs gives by simulation and experiments. Our work shows, the result for comparison of the CSMA/CA Mac protocol and cross layer protocol for average delay and End to end dealy,Throuhput and Packet loss is done for WSNs at different packet rate. Our work gives benefits of cross layer over the CSMA/CA Mac protocol. Extensive simulation results underline the validity of the method and its applicability.

Keywords--- Cross-layer Protocol (XLP), Average Delay Distribution, End to End Delay, Routing, Medium Access Control, Packet Loss, Throughput, Wireless Sensor Networks

I. INTRODUCTION

A wireless sensor network is a collection of nodes organized into a wireless sensor network. Each node i the network with different probabilities consists of processing capability (one or more microcontrollers(UP), CPU or/and DSP hardware), may contain multiple types of memory (program, data and flash memories), have a RF transceiver (usually with a single Omni- directional antenna), have a power source manly batteries and solar operated cells, and which have many sensors as well as actuators for real world signals. The communication between nodes is wireless and often self-organize after being deployed in an ad hoc fashion. Systems with 1000 or 10,000 nodes are also anticipated. Such systems can gives the way we live and work [3].Wireless Sensor Networks are popular due to the vast potential of the sensor networks to connect the physical

Bharat R. Pawar, Asst. Prof, ETC Dept, PDVVP, Pune University, Ahmednagar, Maharashtra, India

Jintendra Kumar Singh, Asst. Prof, ETC Dept, VACOE, Pune University, Ahmednagar, Maharashtra, India

world with the virtual world in which sensing, computation, communication in single small device. Due to number of application of WSN requires OoS with real time support. Considering WSN design QoS is the important factor in which timing and reliability is very crucial parameter. The random effects of the wireless channel prohibit the development of deterministic QoS guarantees in these multihop networks. Communication applications with the probabilistic OoS guarantees. Also to calculate the Throughput and the packet loss is important for the real time wireless sensor networks applications [4].First, for both deterministic and random deployments a accurate and reliable cross layer framework is developed to characterize the average delay and end to end delay distribution of nodes. Second, Throughput and the Packet loss of the CSMA/CA Mac protocol and Cross layer protocol is calculated by the graphical analysis^[4] ^[2]. The end-to-end delay distribution depends on the deterministic deployment and random deployment. For both deployments, focus on the steadystate behaviour of the routing protocol. In original OSI model we found strict boundaries between protocols. We are going to develop virtual strict boundary cross layer protocol for both deterministic and random deployment for removing such strict boundaries between protocols by permitting one layer to access the data of another layer to exchange information and enable interaction for reliability of network. The basic theme of our work is to maintain the functionalities associated to the original layers but to allow coordination between layers, interaction and joint optimization of protocols crossing different layers[11]..

In proposed system, present comprehensive cross-layer analysis framework, which employs a stochastic queuing model in realistic channel environments, is developed for throughput, packet loss, average delay and end to end delay in WSN.

II. RELATED WORK

Omesh Tickoo and Biplab Sikdar proposed that Traditional system fail to evaluate the queuing delays and channel access times at nodes in wireless networks paper presents an analytic model for evaluating the queuing delays and channel access times at nodes in wireless networks using the IEEE 802.11 Distributed Coordination Function (DCF) as the MAC protocol in network. The model of XLP can account for arbitrary arrival patterns, packet size distributions and Number of nodes. Fail to give end to end delay analysis for deterministic and random deployment of nodes in WSN.

Mehmet C. Vuran, Member, IEEE, and Ian F. Akyildiz, Fellow, proposed that Severe energy constraints of batterypowered sensor nodes necessitate energy- efficient communication in Wireless Sensor Networks (WSNs). the vast majority of the existing solutions are based on the classical layered protocol approach, which leads to significant overhead a cross-layer protocol (XLP) introduced, which having congestion control routing or overcrowding of signal , and medium access control MAC in a cross-layer fashion.

Yunbo Wang Mehmet C.Vuran Steve Goddard have proposed to improve the event detection reliability of nodes, usually for WSN timely delivery of a number of packets required. We have traditional or convention timing analysis of WSNs are, also focused on individual packets or traffic flows from individual nodes a spatio-temporal fluid model is developed to capture the delay characteristics of event detection in large-scale WSNs. Mean delay and soft delay bounds are analysed for different network parameters. The resulting framework can be utilized to analyze the effects of network and protocol parameters on event detection delay to realize real-time operation in WSNs. but fail to give single hop delay distribution. The design principle of XLP is based on the cross-layer concept of initiative determination, which gives receiver-based contention, initiative based forwarding, local congestion control that is overcrowding of signals, and distributed duty cycle

operation to realize efficient and reliable communication in WSN .Fail to investigate of various networking functionalities such as adaptive modulation, error control, and topology control in a cross-layer fashion to develop a unified cross-layer communication module.

Yunbo Wang, Mehmet C.Vuran and Steve Goddard have proposed that Limited energy resources in increasingly sophisticated wireless sensor networks (WSNs) call for a comprehensive cross layer analysis of energy consumption in a multi-hop network. Reliability analysis in of such networks, the statistical information for energy consumption and lifetime is required Traditional energy analysis approaches only focus on the average energy consumed. a stochastic analysis of the energy consumption in a random network environment. the distribution of energy consumption for nodes in WSNs during a given time period is found. Fail to analyse the energy consumption for more MAC protocols, such as BMAC, XMAC, using our model.

III. SYSTEM OVERVIEW

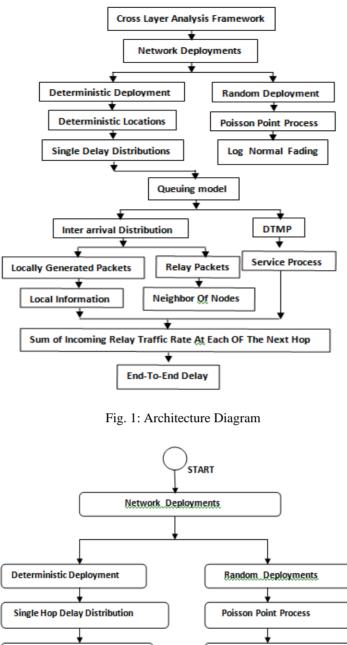
As technology advances in society the need for networks has become essential. WSN is used for wide variety of application due to data aggregation and connectivity infrastructure. Due to large number of sensor nodes used in single or multihop network, to maintain QoS is the challenge for new generation WSNs. Here timing and reliability are two main parameters while considering QoS. Furthermore, the random effects of the wireless channel prohibit the development of deterministic QoS guarantees in this multihop network.

Overview of Complete Process is as Bellow

Consequently, a probabilistic analysis of QoS metrics is essential to address both timing and reliability requirements. In our analysis, we consider a network composed of sensor nodes that are distributed in a 2-D field. Sensor nodes report their readings to a sink through a multihop route in the network. Two different types of network deployments techniques are used [8] [9].

- Deterministic deployment:-The deterministic deployment has the position of sensor nodes is fixed with deterministic locations which is useful to calculate the single hop delay distribution with queuing model.
- Random Deployment:-Random deployment uses Poisson point process with log normal fading channel. queuing model deals with inter arrival distribution and discrete time Markov Process.

We start our work with parameter initialization of WSN. We model our own user defined sensor network model. Communication model for cross layer protocol XLP is then developed by using Markov process. The simulation is carried out using the Network simulator (version 2.35), which simulates the events such as sending i.e. transmitting, receiving, dropping i.e. packet loss, forwarding, etc. The wireless channel is used as the sensor nodes deployed communicate wirelessly with each other. The propagation models are used to compute the received power. When a packet is received in network, the propagation model determines the attenuation between transmitter and receiver and computes the received signal strength. Wireless sensor networks are modeled such that a bidirectional link is established between neighboring sensor nodes if they are within communication radius [10] [5].



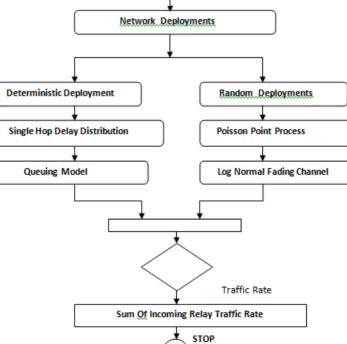


Fig. 2: Activity Diagram

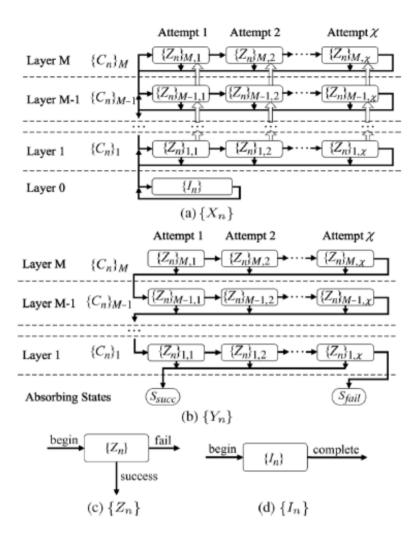


Fig. 3: Markov Chain Process

Constructing Markov Chain Process

The discrete time Markov chain $\{X_n\}$ is made up of M+1 layers, where each layer m (0<m<M) represents the state there are m packets in the queue and M is the queue capacity. idle layer $\{I_n\}$ and the communication layers $\{C_n\}_m$, each of which consists of one or more states each of which consists of one or more states. The states and the transitions among the states in each layer are determined by the protocols used by each node and represent the operations conducted by the nodes according to the protocols. The idle layer $\{I_n\}$ (m=0), represents the idle process, during which the node does not have any packet to send and waits for new packets. The communication layers

 $\{C_n\}_m$, (m>0) represent the communication process in which packets are transmitted [4]

According to the MAC protocol employed, and are respectively parameterized by the following notations:

- *P₁* and *P_c*: Transition probability matrix among the states in {I_n} and {C_n};
- α_I and α_C: the initial probability vector for {I_n} and {C_n};

 t_I^S and t_c^s : the probability vector from each state in{ I_n } and { C_n } to complete the idle process and the transmission process successfully;

• t_c^f : the probability vector from each state in to complete the transmission process unsuccessfully;

 λ₁ and λ₂: the packet arrival probability vector for each state in{I_n}and {C_n}.Each element in the vector is the probability of a new packet arrival in a time unit when the process is in the corresponding state.

Each communication layer {C_n } consists of Markov chain blocks for each transmission attempt {Z_n}, which is further characterized by the transition probability matrix P_z, the initial probability vector α_z , the success probability vector $t_z^{\ s}$, the failure probability vector $t_z^{\ f}$, and packet arrival probability vector λ_z .

Accordingly, the transition probability matrix among the states in a single layer $\{Cn\}$ in $\{X_n\}$ can be organized as rows and columns of blocks

$$\begin{bmatrix} P_Z & t_z^f & \cdots & 0 \\ & P_Z & t_z^f \propto_z \\ 0 & \cdots & P_Z \end{bmatrix}$$

Where the number of P_z blocks in P_c is equal to x, i.e., the maximum number of attempts for each packet transmission. Similarly, initial probability vector α_c and the probability vectors t_c^{s} and t_c^{f} to complete a layer in success and failure are respectively organized as

$$\begin{aligned} &\alpha_{C} = \begin{bmatrix} \alpha_{Z} & 0 & \dots & 0 \end{bmatrix} & (1) \\ &t_{c}^{s} = \begin{bmatrix} t_{z}^{s} & t_{z}^{s} & \dots & t_{z}^{s} \end{bmatrix}^{T} & (2) \\ &t_{c}^{f} = \begin{bmatrix} 0 & 0 & \dots & t_{z}^{f} \end{bmatrix}^{T} & (3) \end{aligned}$$

Note that since the idle layer does not have multiple attempts like the communication layer does, there is no similar organized internal pattern in the corresponding matrices and vectors for $\{I_n\}$. The states and the transitions related to $\{I_n\}$ and $\{Z_n\}$

Depend on the MAC protocol employed. The transition probability matrix Q_x of the entire Markov chain $\{X_n\}$ can then be found according to transitions between different states at each layer as explained next.[1]

For layer m ,1<m<M-1 , the queue is not full. Whenever a packet arrives, the process switches to a higher or next layer since the queue length increases. The probabilities of such transitions are governed by the probability matrix

$$A_{u} = (1 \lambda_{c})^{T} * P_{c}$$

$$\tag{4}$$

Where is a properly dimensioned matrix containing all 1's, and * is the entry wise product operator. λ_c and P_c are parameterized according to the MAC protocol. Note that element (v,v') in A_u represents the transition probability from the v th state in previous layer to the v' th state in the upper layer, and other transition probability matrices in the following are defined the similar way. The transition probability matrix at the same level m .1<m<M-1, is

$$A_{s} = (1\lambda_{c})^{T} * (t_{c}\alpha_{c}) + (1-1\lambda_{c})^{T} * P_{c}$$
(5)

Where $t_c = t_c^s + t_c^f$ is the probability vector from each layer to complete the current communication process regardless of success or failure. The first term in (5) captures the case where a locally generated packet arrives at the same time unit in which a packet service is completed. The second term in (5) is for the case where neither service completion nor new packet arrival occurs during the time unit.

At layer m=M, the queue is full. Hence, new arriving packets are directly dropped. Therefore, the transition probability matrix in this layer is $A_u + A_s$. When there is no packet arrival and the current packet service is completed, the Markov chain transistor switches to one layer below. The transition probability matrix from level m+1 to level m,1<m<M-1 is

$$A_d = (1 - 1\lambda_c)^{T^*} t_c \alpha_c \tag{6}$$

The transition probabilities for given network are similar when the idle layer is involved as follows:

$$A_{u0} = \lambda_{I}^{T} * \alpha_{C}$$
(7)

$$A_{d0} = (1 - 1\lambda_{c})^{T} * t_{c}\alpha_{I}$$
(8)

$$A_{s0} = (1 - 1\lambda_{I})^{T} * (P_{I} + t_{I}^{S}\alpha_{I}$$
(9)

When a new packet arrives while there is no packet in the system, the chain transits from the idle layer to layer 1 according TO A_{u0} to in (8). When the service is completed for the only packet in the system and no new packet arrives, chain transits from given layer 1 to the idle layer according to A_{d0} in(8). Journal on Science Engineering & Technology Volume 4, No. 03, September 2017

And finally, the transition probabilities with which the node stays in the idle layer are given in A_{s0} in (9). Using (4)–(9), the transition probability matrix Q_x for the entire recurrent Markov chain {Xn} can be constructed as follows:

$$Qx = \begin{pmatrix} A_0^s A_0^U & \cdots & 0 \\ A_0^d & A_s & Au & As \ddots & Au \\ 0 & A_d & Ad \cdots & As + Au \end{pmatrix}$$

IV. DISCUSSION AND RESULTS

Discussion and Simulation Results

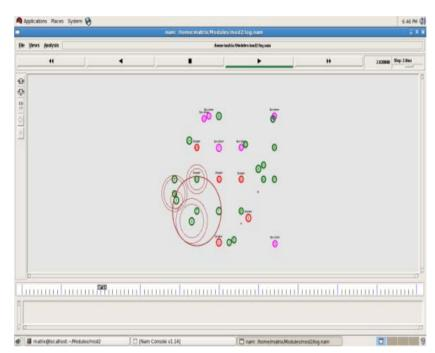


Fig. (a): CSMA/CA Mac Protocol

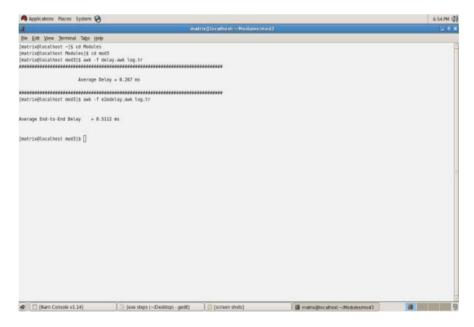


Fig. (b): Average and End to End Delay for CSMA/CA Mac Protocol

Journal on Science Engineering & Technology Volume 4, No. 03, September 2017



Fig. (c): Graph of Throughput Vs Packet Loss Cross layer

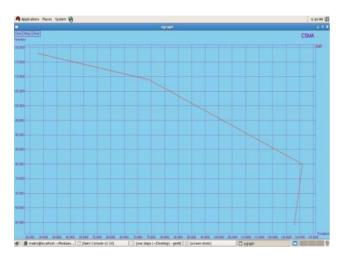


Fig. (d): Graph of Throughput Vs Packet Loss for CSMA/CA Mac Protocol

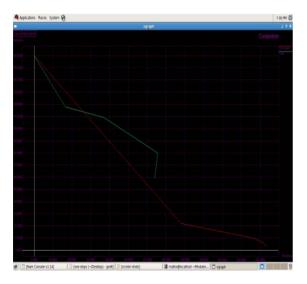


Fig. (e): Comparison Graph of Throughput Vs Packet Loss Cross Layer and CSMA/CA Mac

	matrixplocalhost-/Hodules/s	
a contract and the second		
fto fot you Jamma lags you		
(matrix#localhost =)\$ cd Modules		
[matrix@localhost Modules]% cd mod5 [matrix@localhost mod5]% wwk -f delay.wwk	han da	
(matrixplocation) mostly ave -r delay, ave	tog, tr	
Average Delay = 0.8	67	

[matrix@localhost mod5]\$ swk -f eledelsy.a	wk log.tr	
Average End-to-End Delay + 0.11808 ms		
and a constal states		
19573.0135 - 105724		
(matrix@localhost mod5)%		

Fig. (f): Average and End to End Delay for Cross Layer Protocol

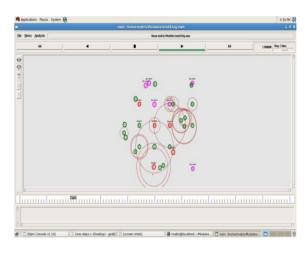


Fig. (g): Cross layer Protocol

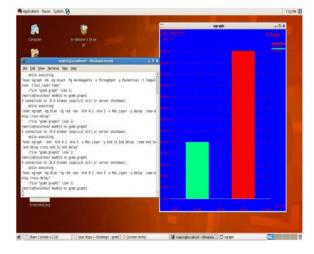


Fig. (h): Comparison Graph of End to End Delay Cross Layer and CSMA/CA Mac

The real time scheduler (one of the two types of NS event schedulers) is used for emulation. Emulation allows the simulator to interact with a real live network NS is an OTcl script interpreter with network simulation object libraries. But NS in not only wrote in OTcl but also in C++language. For better efficiency cause, NS exploits a split-programming model. Because the developers of NS have found that separating the data path implementation from the control path implementation will reduce packet and event processing time. Task such as low-level event processing and packet forwarding requires high performance and are modified infrequently, so due to the event scheduler and the basic network component objects in the data path are implemented in a compiled language that is C++[5].

NS2 is a free simulation tool or openGL or open source. It runs on various platforms including UNIX (or Linux), Windows, and Mac systems. Being developed in the UNIX environment, with no surprise, NS2 has the ease of work experince, and so does its installation. The discussion in this book is based on a Cygwin (UNIX emulator) activated Windows system. NS2 source codes are distributed in two forms: the all-in-one suite and the component-wise for various environments. With the(NS) all-in-one package, users get all the required components along with some optional components. [5]

The all-in-one suite consists of the following main components:

- NS release 2.30,
- Tcl/Tk release 8.4.13,
- OTcl release 1.12, and
- TclCL release 1.18. and the following optional features are available:
- NAM release 1.12: NAM is an animation tool for viewing network simulation traces and packet traces.
- Zlib version 1.2.3: This is the required library for NAM (Network Animator)

The average delay for the CSMA/CA protocol is 0.421msec considering transfer of 50 packets. The End to end delay for CSMA/CA Mac protocol is 0.111 msec. The average delay for Cross layer protocol is 0.342 m sec considering transfer of 30 packets. The end to end delay for Cross layer protocol is 0.083 msec. Following Table I show the analytical results.

Sr.	Parameter	No. of	Cross	CSMA
No.	In msec	Packets	layer	
1	Average Delay	50	0.342	0.421
2	End-to-End Delay	50	0.083	0.111
3	Average Delay	80	0.512	0.984
4	End-to-End Delay	80	0.324	0.344

V. CONCLUSION

Our work shows end-to-end delay analysis, throughput, packet loss of the a cross layer as well as CSMA-CA MAC protocol. Our model shows better results for Cross layer protocol than CSMA/CA Mac protocol. A Markov process is used to model the communication process in network. Average and End to end delay for CSMA/CA protocol and Cross layer protocol is calculated. The results show that the developed framework accurately models the distribution of the end-to-end delay and captures the heterogeneous effects of multi hop WSNs. The developed framework can be used to find out the Throughput and packet loss for the both CSMA/CA Mac and Cross layer protocol for network.

REFERENCES

- Heping Wang, Xiaobo Zhang, Farid Naït-Abdesselam," Cross-Layer Optimized MAC to Support Multihop QoS Routing for Wireless Sensor Networks", Member, IEEE, and Ashfaq Khokhar, Fellow, IEEE. VOL. 59, NO. 5, JUNE 2010
- [2] N. Bisnik and A. Abouzeid, "Queuing network models for delay analysis of multihop wireless ad hoc networks," Ad Hoc Netw., vol. 7, no.1, pp. 79–97, Jan. 2009.
- [3] John A. Stankovic ,Wireless Sensor Networks Department of Computer Science University of

Virginia Charlottesville, Virginia 22904 E-mail: stankovic@cs.virginia.edu June 19, 2006

- [4] Yunbo Wang, Mehmet C. Vuran and Steve Goddard, "Cross-Layer Analysis of the End-to-End Delay Distribution in Wireless Sensor Networks." Member, IEEE, and Steve Goddard, Member, IEEE, VOL. 20, NO. 1, FEBRUARY 2012
- [5] Teerawat Issariyakul & EkramHossain"Introduction to Network Simulator 2."2009 Springer Science, Business Media
- [6] Omesh Tickoo and Biplab Sikdar, Member, IEEE "Modeling Queueing and Channel Access Delay in Unsaturated IEEE 802.11 Random Access MAC Based Wireless Networks." IEEE/ACM transactions on networking, vol. 16, no. 4, august 2008
- F. Akyildiz, T. Melodia, and K. R. Chowdhury, "A survey on wireless multimedia sensor networks," Comput. Netw. J., vol. 51, no. 4, pp. 921–960, Mar. 2007.
- [8] G. Bianchi, "Performance analysis of the IEEE 802.11 distributed coordination function," IEEE J. Sel. Areas Commun., vol. 18, no. 3, pp.535–547, Mar. 2000.
- [9] F. Akyildiz, W. Su, Y. Sankarasubramaniam, and E. Cayirci, "Wireless sensor networks: A survey," Comput. Netw. J., vol. 38, no. 4, pp. 393–422, Mar. 2002.
- Burchard, J. Liebeherr, and S. Patek, "A min-plus calculus for end-to-end statistical service guarantees," IEEE Trans. Inf. Theory, vol. 52, no. 9, pp. 4105–4114, Sep. 2006
- [11] Ramon Serna Oliver and Gerhard Fohler, "Probabilistic Estimation of End-to-End Path Latency in Wireless Sensor Networks" Chair for Real Time Systems Technische Universt"at Kaiserslautern Kaiserslautern, Germany {serna oliver, fohler}@eit.uni-kl.de

BIOGRAPHY



Bharat R. Pawar BE in Electronics from Pune University ,pursuing ME in VLSI and embedded from VACOE, Ahmednagar, Pune University, working as an assistant professor at PDVVP COE ,Ahmednagar,Maharashtra ,India. He has teaching experience of 5 years. His field

of interest is Wireless networks.



Jintendra Kumar Singh BE in ECE from Anna University. He completed MTech in Digital Electronics from VTU, Belgaum, and Karnataka; he is working as an assistant professor at VACOE, Ahmednagar, and Maharashtra, India & having experience of 9 years. His field of

interest is Wireless Comm.